#### G2808 Instructions

# Fisher-Price Learning Table<sup>™</sup>

### www.fisher-price.com

Please keep this instruction sheet for future reference, as it contains important information.

Requires three "AA" batteries (included).

Adult assembly is required.

Tool required for battery replacement: Phillips screwdriver (not included).

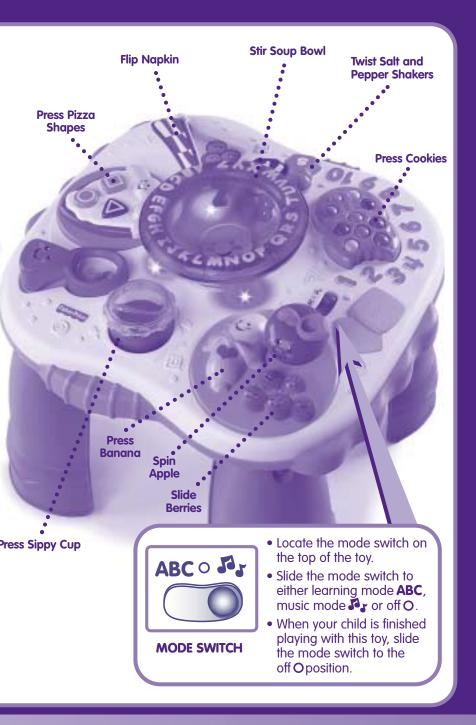




MN

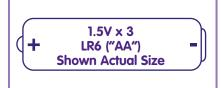


Stir the soup bowl	ABC	Hear the A-B-C song or a fun phrase
	535	Hear a fun song
Press the pizza shape buttons	ABC	Learn the colour or shape of the button you pressed or hear a fun sound effect
	535	Hear three musical notes – play like a piano
Lift up the napkin	ABC	Hear a peek-a-boo greeting
	5	Hear a fun tune – flip the napkin down and the music stops
Press the sippy cup	ABC	See it magically fill and empty and learn about opposites
	5	See it magically fill and empty with fun music or sound effects
Spin the apple, Slide the berries	ABC	Learn about colours and textures
Press the banana	5	Hear more enjoyable songs
Press the cookie	ABC	Hear the numbers counted to 10 in a fun song or hear a fun phrase
	535	Hear a another song or a fun sound effect
Twist the salt and pepper shakers	ABC	Hear a fun sound effect
	<b>J</b> 73	Hear short song



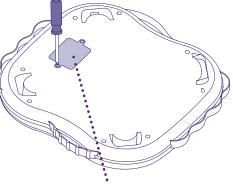
Visit www.fisher-price.com for play-learn ideas

## **Battery Replacement**



Note: We recommend replacing the batteries that came with this toy with three, new alkaline LR6 ("AA") batteries.

- Locate the battery compartment on the underside of the tabletop.
- Loosen the screws in the battery compartment door with a Phillips screwdriver. Remove the battery compartment door.



**Battery Compartment Door** 

• Insert three LR6 ("AA") **alkaline** batteries, as indicated inside the battery compartment.

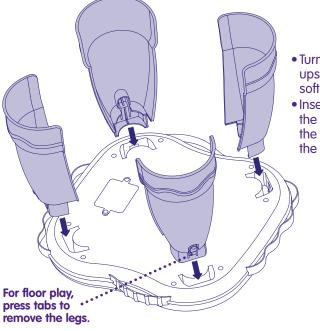
#### Hint: We recommend using alkaline batteries for longer life.

- Replace the battery compartment door and tighten the screws with a Phillips screwdriver. Do not over-tighten.
- When lights or sounds from this toy become faint or stop, it's time for an adult to change the batteries!

Batteries may leak fluids that can cause a chemical burn injury or ruin your toy. To avoid battery leakage:

- Do not mix old and new batteries or batteries of different types: alkaline, standard (carbon-zinc) or rechargeable (nickel-cadmium).
- Insert batteries as indicated inside the battery compartment.
- Remove batteries during long periods of non-use. Always remove exhausted batteries from the toy. Dispose of batteries safely. Do not dispose of batteries in a fire. The batteries may explode or leak.
- Never short-circuit the battery terminals.
- Use only batteries of the same or equivalent type, as recommended.
- Do not charge non-rechargeable batteries.
- Remove rechargeable batteries from the toy before charging.
- If removable, rechargeable batteries are used, they are only to be charged under adult supervision.

# Assembly



- Turn the tabletop upside down on a soft surface.
- Insert and **"snap"** the legs into the slots in the tabletop.

### Care

- Wipe this toy with a clean cloth dampened with a mild soap and water solution. Do not immerse this toy.
- This toy has no consumer serviceable parts. Do not take this toy apart.

### **Consumer Information**

#### Questions? We'd like to hear from you!

In Great Britain - Mattel UK Ltd, Vanwall Business Park, Maidenhead SL6 4UB. Helpline: 01628 500302.

AUSTRALIA Mattel Australia Pty. Ltd., 658 Church Street, Locked Bag #870, Richmond, Victoria 3121 Australia. Consumer Advisory Service 1300 135 312.

NEW ZEALAND 16-18 William Pickering Drive, Albany 1331, Auckland.

ASIA Mattel East Asia Ltd, Room 1106, South Tower, World Finance Centre, Harbour City, Tsimshatsui, HK, China.



# Learn each daythrough fun, familiar play!

Our Laugh & Learn<sup>™</sup> toys build upon babies' innate curiosity and the natural way they learn through everyday experiences. Whether baby is stirring the soup for A-B-C's or pressing the sippy cup to see it fill and empty, the Lauah & Learn™ Learning Table<sup>™</sup> provides baby with the opportunity to imitate mom and dad to learn the alphabet, numbers, colours, shapes, words, opposites, actions, textures, manners and more!

The Laugh & Learn™ Learning Table™ has two interactive modes of play - learning time and musical fun. Simply slide the switch and stir, flip, spin, press and twist for a whole new way to play! Snap the legs to the table top for walk around fun or remove them for sit and play fun!

Look for other Laugh & Learn toys ...



Learning Phone<sup>™</sup> G2811

Learning Birdbath™

G2807



Fisher-Price, Inc., a subsidiary of Mattel, Inc. East Aurora, New York 14052, U.S.A. ©2004 Mattel, Inc. All Rights Reserved. ® and ™ designate U.S. trademarks of Mattel, Inc.

G2808pr-0726 **PRINTED IN CHINA** 

G2810